

AFRICAN DESTINATION

Study an African city and learn about passports



GRADES 4-8

KEY WORDS

- compass rose
- passport
- customs

STANDARDS

- SS.7.3.1
- SS.7.3.4
- SS.7.3.12

OBJECTIVES

• Students will understand international travel.

PROCEDURE

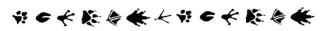
- Have students choose a destination city in Africa and complete the attached worksheets.
- Students should label the countries on the political map of Africa, mark their destination, label the compass rose, and identify the oceans and equator.
- On the "African Destination" worksheet page, students should learn about their intended destination, and calculate how much it would cost to get there.
- Explain to students the process of obtaining a passport, and have them fill out a passport application for their trip to Africa.
- Finally, have students create an actual passport.

RECOMMENDED ASSESSMENT

• Have students present their passport and map to the class.

EXTENSIONS

• To further students' knowledge of African geography, have them complete the Africa Political Map lesson.





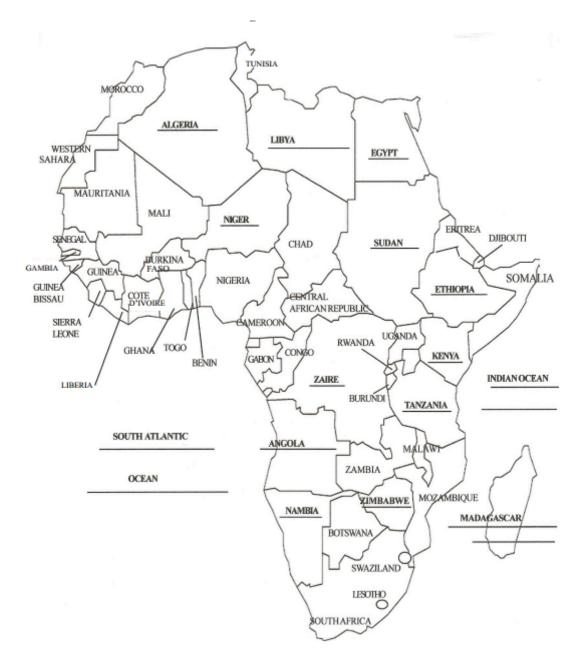




AFRICAN DESTINATION



ANSWER KEY



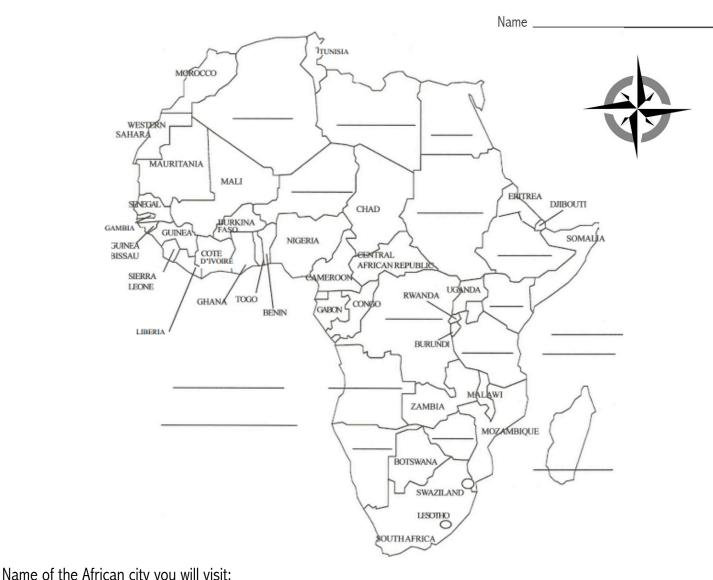




MAP OF AFRICA

W. V.

Label the countries of Africa on the map. Put an X on your destination. Add directions to the compass rose. Label the oceans and equator.



, ,	
How far is it from your home to that o	city in miles?
How far is it from your home to that o	city in inches?
non iai io ii ii oni yoar nome te anac i	
Determine the cost of your airplane t travel one mile.	icket, based on the information above. Imagine that it costs 50 cents to
How much does a one-way ticket cos	t?
How much will a round-trip ticket cos	t?









AFRICAN DESTINATION



Calculate the distance from your home to your African destination.

Complete the worksheet.

African Savannah Airlines Passenger Ticket

Name	Row		
Destination	Seat		
Departure Time	Meal	□Yes	□No
Arrival Time			
Distance	Ticket Co	ost	









PASSPORT APPLICATION



Fill out the information below. Use it to make your passport.

When traveling outside of the United States, each U.S. citizen must carry a passport to prove their citizenship. Customs

officers will ask to see your passport and stamp it when you arrive in each country.

ill out the information below.	Use it to m	ake your "passpo	ort" for your imaginary	trip to Aus	tralia.		
I,							
Male Female	Birthplace		Month	Birth date Day	e Year		
Height	,	Weight Hair Colo			Eye Color		
Street Address		City		State	ZIP		
I solemnly swear that the information given above is true and the picture is a likeness of me.							
Signed			Date				
Travel Plans			Passport Agent (Teacher)				
Purpose of your trip		Means of transportation ship air other			Picture of Applicant		
Length of Stay		Have you traveled abroad before? Yes No					
Do you expect to take another trip?	Yes No	Countries to be visited:					

fort wayne children's

公司本股合本不公司本股合本

大公司大张李承大公司大张李



PASSPORT



Fill out the information below. Use it to make your passport.

Name

PASSPORT

United States of America

Cut apart, assemble, and fill in the needed information.

Picture	Picture Official Stamp
Name Street City, State Height Birth Date Hair Color Eye Color	Country Entry Date Departure Date Grade
Hair Color Eye Color Signed	Grade

